Juvenile Parole Board
Monthly Hearing Panel Statistics
July 2012
Total Hearings: 70

COMMITMENT HEARINGS

	Central	Northeast	Southern	Western	Boulder	Total %
Grants	12	11	6	0	0	**85%**
Denials	0	1	0	0	0	**3%**
Reparole Grant	1	1	0	0	0	**6%**
Reparole Deny	0	0	0	0	0	**0%**
Continued	1	0	1	0	0	**6%**
Split	0	0	0	0	0	**0%**
Subtotal %	**41%**	**38%**	**21%**	**0%**	**0%**	**34 Hearings**

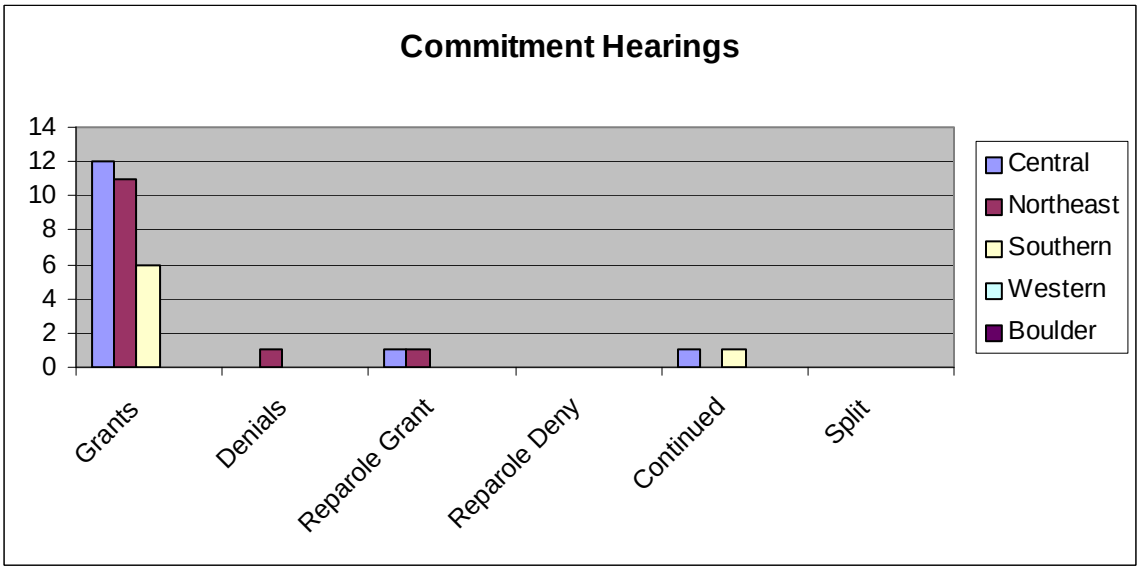

POST COMMITMENT HEARINGS

	Central	Northeast	Southern	Western	Boulder	Total %
Grant	0	1	0	2	0	**15%**
Grant with Prejudice	1	7	3	3	0	**70%**
Reparole Grant w/prej	1	0	1	1	0	**15%**
Recommendation	0	0	0	0	0	**9%**
Continue	0	0	0	0	0	**0%**
Subtotal %	**10%**	**40%**	**20%**	**30%**	**0%**	**20 Hearings**

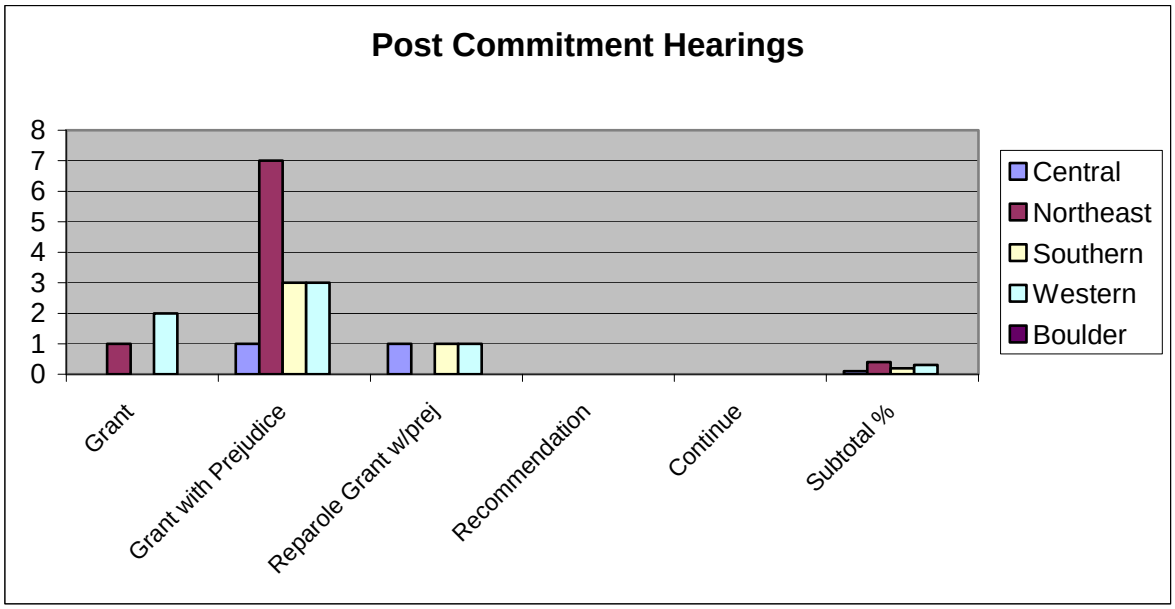

VIOLATION HEARINGS

	Central	Northeast	Southern	Western	Boulder	Total %
Revoke from Post Commitment Parole	1	2	0	5	0	**67%**
Revoke from Commitment Parole	2	1	0	0	0	**25%**
Review of Parole	1	0	0	0	0	**8%**
Continue	0	0	0	0	0	**5%**
Subtotal %	**33%**	**25%**	**0%**	**42%**	**0**	**12 Hearings**

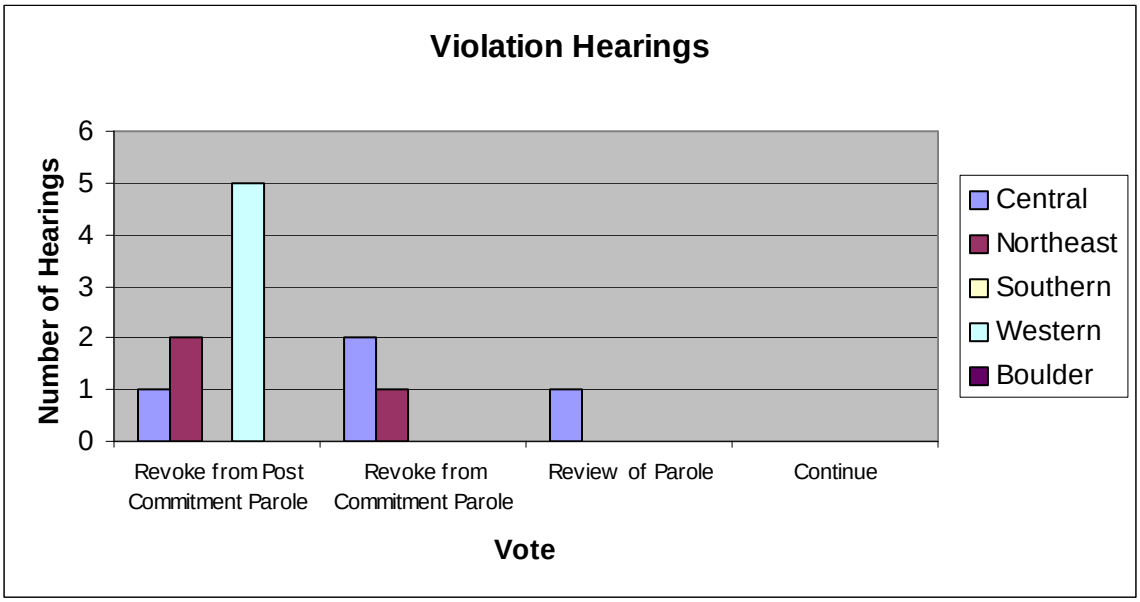

FULL BOARD ACTIONS

	Central	Northeast	Southern	Western	Boulder	Total %
Violent Offender Post Commitment Grant	1	0	0	0	0	**25%**
Violent Offender Commitment Grant	0	0	0	1	0	**25%**
Discharge Other Grant	0	1	0	1	0	**50%**
Subtotal %	**25%**	**25%**	**0%**	**50%**	**0%**	**4 Hearings**